



Acme Building, 22-28 Nanking Street, Kowloon, Hong Kong Fax: 2710 8012 Tel: 2388 7171 E-mail: acme@acmesanitary.com.hk Website: www. acmesanitaryware.com.hk



PROJECT	REF	REV	ITEM CODE	
LOCATION	DATE		PAGE	

SANITARY WARE SPECIFICATION SHEET

Item Descriptions GROHE (Germany) "Grandera"

> Thermostatic shower mixer trim with integrated 2-way diverter and concealed

body

Dimensions L210 x W103 x H210 mm

Model 19937000 (Thermostatic mixer)

35500000 (Mounting box)

Finish Chrome Plated

Country of origin Germany

GROHE Limited Manufacturer

Supplier Acme Sanitary Ware Co. Ltd

Mr. Eric Wong/ Mr. Don Yuen

(852) 2388-7171 / (852) 2710-8012

E-mail acme@acmesanitary.com.hk Website www.acmesanitary.com.hk

"Grandera"

Contact Tel/Fax

Thermostatic shower mixer with integrated 2-way diverter

- set for final installation for 35 050 000
- without concealed body
- · GROHE StarLight chrome finish
- · GROHE SafeStop safety button at 38°C (calibration required)
- · GROHE SafeStop Plus optional temperature limiter at 43°C included
- · GROHE AquaDimmer Eco with multiple function:
- · shut off and flow control
- diverter: shower head/hand shower
- Integrated Eco-Button with Eco-Stop for shower
- wall escutcheon with GROHE

OuickFix (covered escutcheon- and shaft sealing, covered fixing)

metal handles



'GROHE Rapido T''

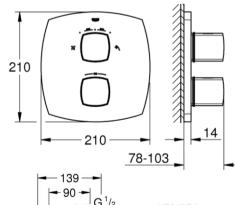
Thermostatic mixer for concealed installation

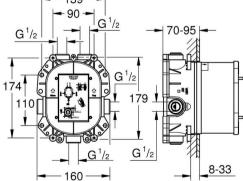


- without finishing trim set
- flat installation depth 70 95 mm
- easy to install, premounted and tested unit
- GROHE TurboStat compact cartridge with wax thermoelement
- two top outlets 1/2", lockable
- high flow rate up to 50 l/min. by use of three outlets
- · bottom outlet 1/2" can be used only with separate stop valve
- · safe to install, stable built-in-box and protective cap
- fixation options for solid walls and dry
- material for wall sealing included
- Aquadimmer-diverter for bath mixer or stop valve for shower mixer in finishing trim set
- body of DR brass
- built-in non return valves and dirt strainers
- GROHE EcoJoy technology for less water and perfect flow
- min. recommended pressure 1.0 bar







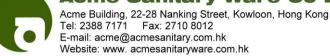


Colour options:

- @ 000 I StarLight Chrome
- DC0 | SuperSteel
- DA0 I Warm Sunset A00 I Hard Graphite
- IG0 I Chrome/Gold GL0 | Cool Sunrise GN0 I Brushed Cool Sunrise
- DL0 I Brushed Warm Sunset BE0 I Polished Nickel
- AL0 I Brushed Hard Graphite
 EN0 I Brushed Nickel

Note: VouTube (35500000 Grohe Rapido T Universal) https://www.youtube.com/watch?v=M5vlCM45qkE







PROJECT	REF	REV	ITEM CODE	
LOCATION	DATE		PAGE	

SANITARY WARE SPECIFICATION SHEET

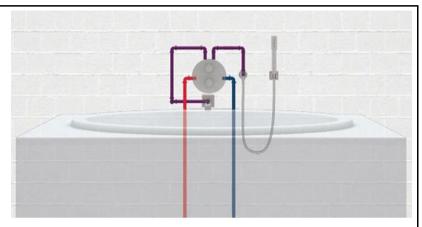
GROHE GRANDERA



TOMORROW'S GRAND STYLE

The GROHE Grandera collection is both a homage to an age of grandeur long past and an affirmation of modern sensibility, combining the highest standards of quality and craftsmanship with a love of detail and comfort.

Stylistically, the Grandera collection can be combined with a wide range of bathroom furnishings, with the added flexibility of two colors – chrome and chrome / gold.



Just wipe resistant

Easy to clean thanks to the GROHE StarLight chrome coating

Just wipe the tap down with a dry cloth – the ultra smooth surface finish is scratch resistant and ensures a lasting luminous sheen. You'll save plenty of time cleaning while your tap always looks shiny and new.



GROHE SafeStop (Plus) – double scalding protection at 38°C and (optional) 43°C

Great for homes with children, this safety feature is set at 38°C, preventing you from turning up the water temperature too high. If desired, higher temperatures can be selected by pushing the button. Optional for extra safety: the easy-to-fit GROHE SafeStop Plus limiter ensures that the temperature does not exceed 43°C.



G si

GROHE QuickFix Plus quick and casy installation in a few simple steps

Save time on the installation of your tap with GROHE QuickFix Plus. Consisting of fewer parts, our new system makes the installation process quicker and easier than ever.



Constant water temperature thanks to reliable GROHE TurboStat technology

Our precise control technology ensures an instant water flow at the desired temperature and keeps it constant irrespective of any fluctuations in water pressure or supply.



GROHE EcoJoy with water-saving function for reduced consumption

GROHE EcoJoy reduces water consumption by up to 50% without compromising on performance. Whenever you turn on your tap, you will enjoy a full jet of water while saving money nonetheless.

N	ota.	•

^{*} All information of the above is for the reference only. No prior notice is made if any changes.

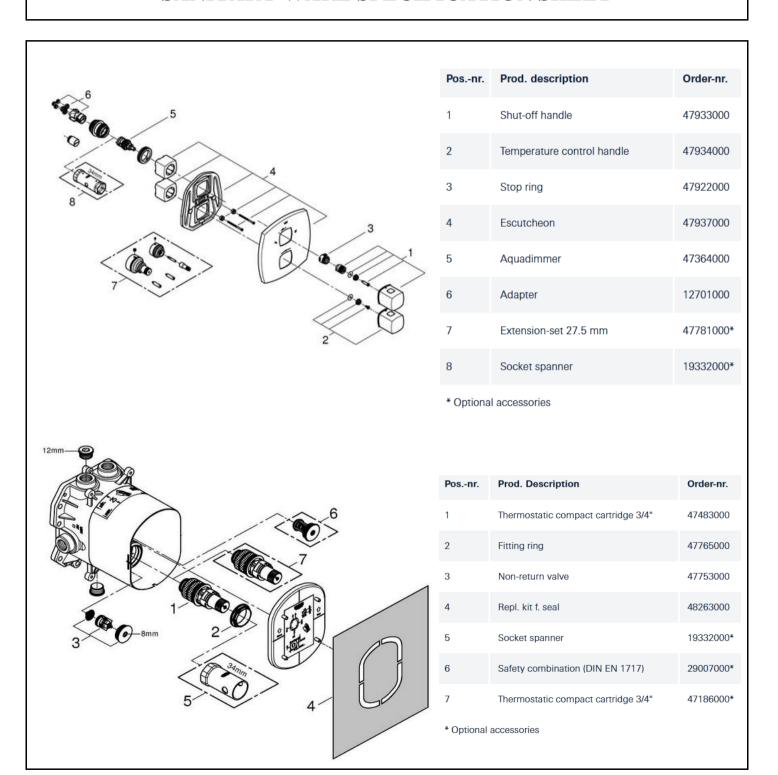






PROJECT	REF	REV	ITEM CODE	
LOCATION	DATE		PAGE	

SANITARY WARE SPECIFICATION SHEET



Note:

^{*} All information of the above is for the reference only. No prior notice is made if any changes.